

KIMANA



HINGES



SYMBOLS AND FINISHES LEGEND

SYMBOLS



= SHELF SAFELY LOCKED DURING TRANSPORTATION AND AT HOME.



= ANTI-TURNOVER LOCKING SYSTEM



= NORMS / PATENTS



= PHILLIPS / POZIDRIV



= NEWTON



= PART.NO



= HEXAGONAL SOCKET



= FRICTION



= PCS. PER PACKAGE



= BLADE SLOT



= AUTOMATIC



= COMBI SLOT



= DROP DOWN



= CAPACITY LOADING



= COUNTERSUNK HEAD





= WOOD / GLASS THICKNESS



= PAN HEAD



= STANDARD HINGE



= HOLE DIAMETER



= FLANGE HEAD



= KIMANA HINGE



= DIAMETER



= FLAT HEAD



= FLAP HINGE



= LENGTH



= TRILOBULAR SCREW



= WITH SPRING



= HEIGHT



= SELF-TAPPING SCREW



= WITHOUT SPRING



= RIGHT VERSION



= EURO THREAD



= REVERSED SPRING



= LEFT VERSION



= METRIC THREAD



= PRE-INSERTED SCREW



= FOR ROUND TUBE



= SETTING CODE

= PCS. PER PAD



= PRE-INSERTED SCREW AND SPREADING BUSH



= FOR OVAL TUBE



= CUT ON REQUEST



= WITH BUFFER





= WITH MAGNET




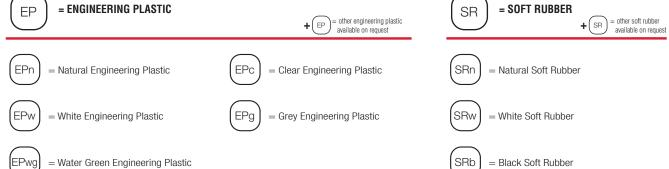
= WITH FLANGE

NOTE: Printing errors and omissions may exist despite our best efforts to ensure accurancy. We reserve the right to alter specifications without notice.

MATERIALS

FINISHES





	,

= OTHER FINISHES AVAILABLE

ON REQUEST

AA	Natural	JB	Bright Aluminium	QB	Walnut
AB	White	JC	Aluminium - Chrome	RO	Red
AC	Opal White	JD	Matt Aluminium	UZ	T -Met
AE	White 9010	JE	Satin-finished Aluminium	WA	Bronzed
AK	Champagne	JF	Aluminium - Brass	WI	Burnished
AL	lvory	JG	Aluminium 5	XD	Satin-finished Steel
EA	Black	JL	Aluminium PE 11	YA	Nickel-plated
EB	Glossy Black	JM	Aluminium RAL 9006	YB	Bright Nickel-plated
EC	Matt Black	KA	Chrome	YC	Matt Nickel-plated
EE	Anthracite	KB	Bright Chrome	YD	Satin-finished Nickel-plated
FU	Gunmetal	KC	Matt Chrome	ZA	Zinc alloy
GR	Raw	MA	Brown	ZN	Zinc-plated
НА	Brass-Plated	MB	Light Brown 1	ZQ	Bright Gold
НН	Tropicalized	NN	Metallic Beige	ZY	Titanum
HL	Raw Brass	NO	Beige	ZZ	Clear
IA	Grey	OA	Oak	00	Insignificant finish
IB	Metallic Grey	OZ	Ash		
IF	Middle Grey	PA	Light Ash		
IJ	Light Grey	PZ	Beech		
IL	Grey 20	QA	Maple		
		_		_	





KIMANA

KIMANA is the new hinge conceived by Italiana Ferramenta to open and close flap and drop-down doors. Provided with a unique and exclusive movement, it allows to open cabinet doors in column, even when the cabinet bottom lies upon another panel or the cabinet top is surmounted by a decorative/lighting panel. The small dimensions (Ø 26mm boring for both the door and the bottom), the minimalistic and elegant design contribute to make KIMANA not only a functional hinge, but also a product unique in its genre. The fixing screws are perpendicular, thus making KIMANA suitable for perfect positioning, as well as for aluminium profiles. KIMANA can be easily adjusted through the screws (PZ2) which are hidden underneath the cover.

Various door and cabinet thickness-combinations can be solutioned either by carrying out the adjustments of the KIMANA or by plaing adapters under the hinge clip so that the ideal movement and alignment of the door are guaranteed.

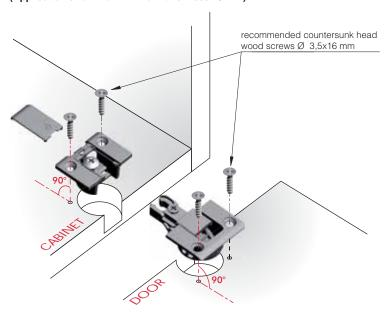


GOOD DESIGN AWARD, 2012

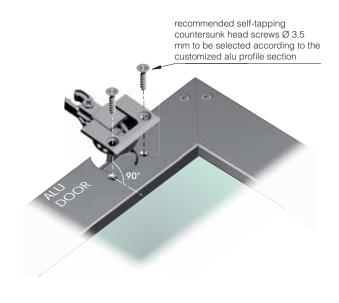
PAT. PENDING REGISTERED DESIGN

PAT. PENDING REGISTERED DESIGN

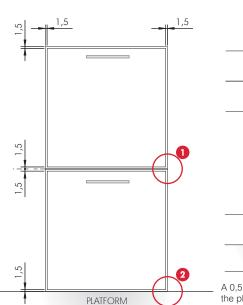
INSTALLATION ON UNIT WITH SOLID DOOR (Application shown for minimum thickness 18 mm)

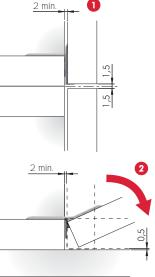


INSTALLATION ON UNIT WITH ALUMINIUM DOOR (Application shown for minimum thickness 18 mm)



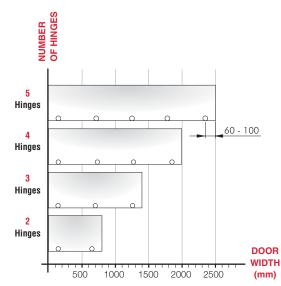
CASES WHERE TO USE KIMANA





A 0,5 mm gap between the door and the platform laying underneath doesn't interfere with the opening.

RECOMMENDED NUMBER OF KIMANA PER DOOR

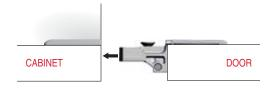


Due to various factors, the quantities stated in the chart are indicative.





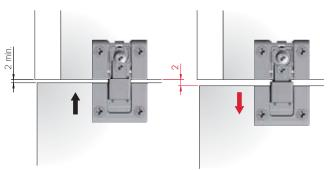
DOOR INSTALLATION





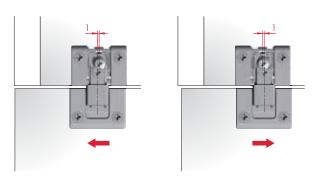
IN-DEPTH ADJUSTMENT 0+2 mm





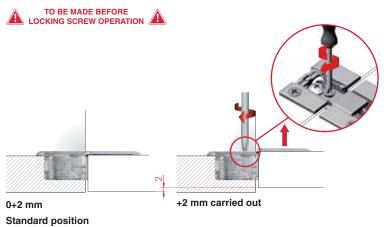
LATERAL ADJUSTMENT 0±1 mm



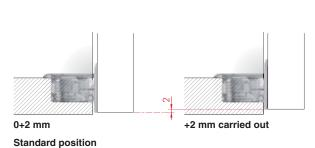


KIMANA

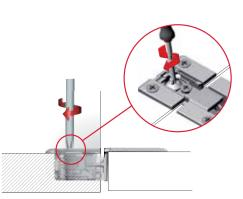
VERTICAL ADJUSTMENT 0+2 mm - DOOR OPEN



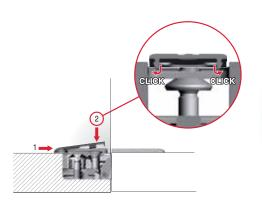
VERTICAL ADJUSTMENT 0+2 mm - DOOR CLOSED



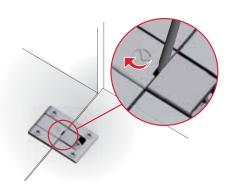
LOCKING SCREW



COVER CAP INSERTION

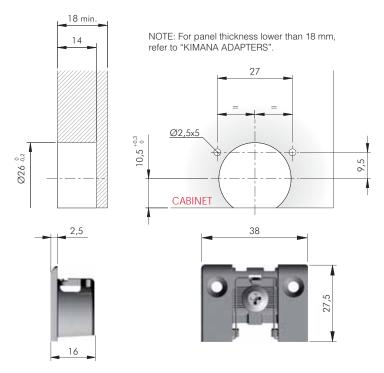



COVER CAP REMOVAL

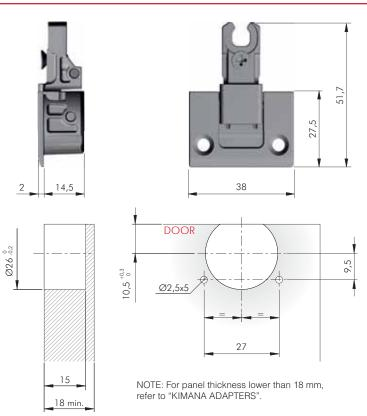









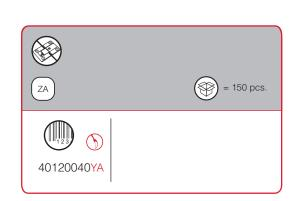






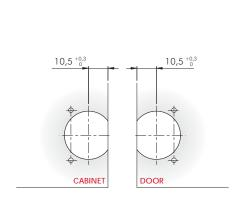


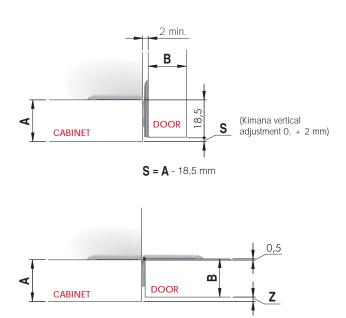






STANDARD CONDITION

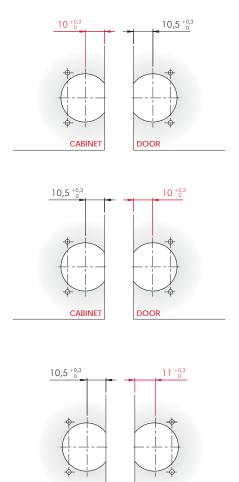




Z = (A + 0.5 mm) - B

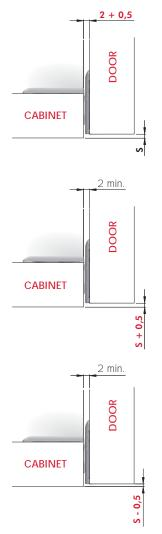
KIMANA

SPECIAL DRILLING PLAN TO MANAGE OVERLAY AND GAP BETWEEN DOOR AND CABINET



CABINET

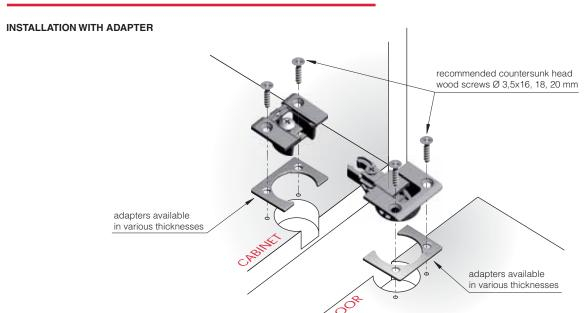
DOOR

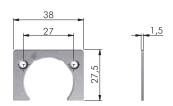






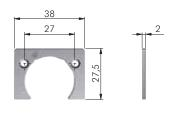
KIMANA ADAPTERS





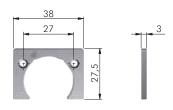










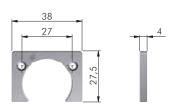






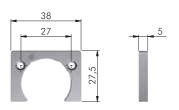








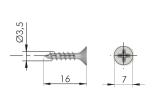




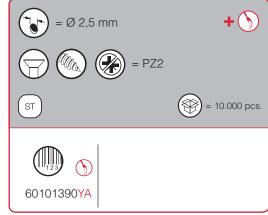




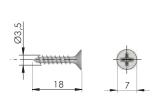
FIXING ACCESSORY FOR BOTH KIMANA AND ADAPTERS PART NO. 40115320YA



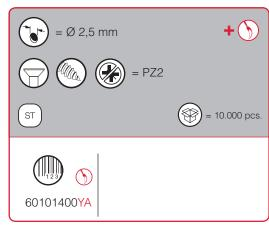




FIXING ACCESSORY FOR KIMANA ADAPTERS PART NO. 40115340YA - 40115460YA





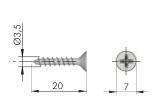


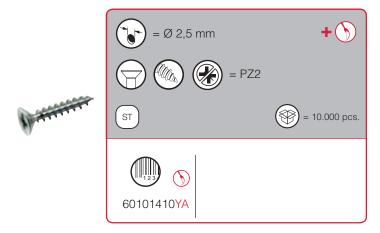




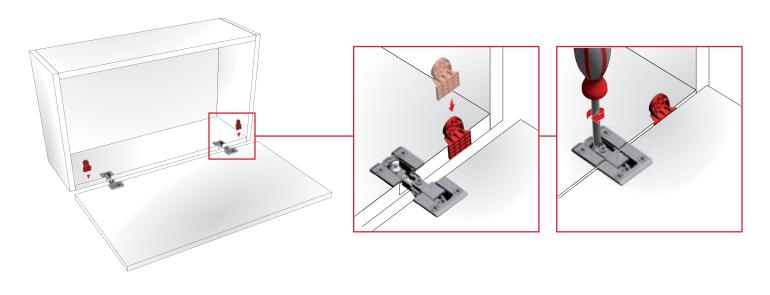


FIXING ACCESSORY FOR KIMANA ADAPTER PART NO. 40115400YA





DOOR ALIGNMENT SPACER FOR KIMANA HINGES









2 pcs featured in each polybag.

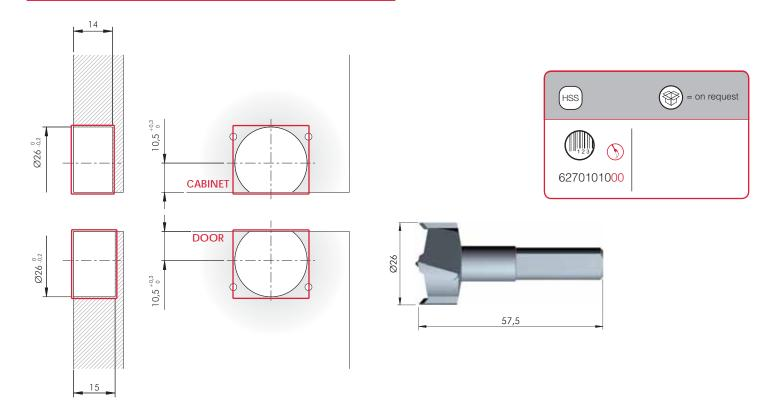
^{*} For non-standard drilling plans 1,5, 2,5, 3 and 4 mm spacers are also available.

KIMANA



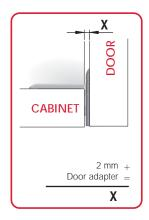


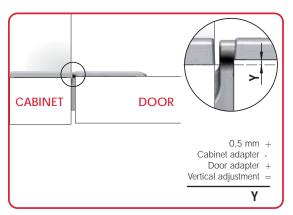
DRILL BIT FOR KIMANA

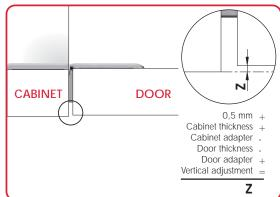






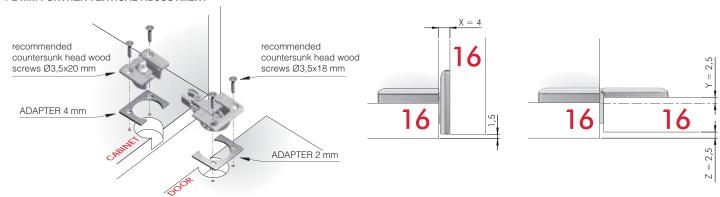






CABINET 16 mm WITH ADAPTER 4 mm THICK - DOOR 16 mm WITH ADAPTER 2 mm THICK

0 + 2 mm FURTHER VERTICAL ADJUSTMENT



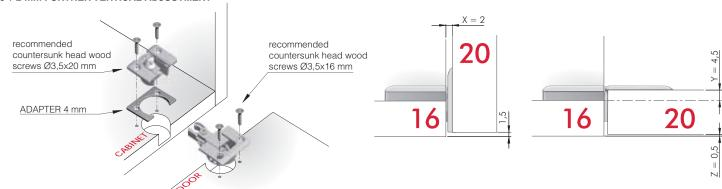
CABINET 16 mm WITH ADAPTER 4 mm THICK - DOOR 19 mm WITHOUT ADAPTER

0 + 2 mm FURTHER VERTICAL ADJUSTMENT



CABINET 16 mm WITH ADAPTER 4 mm THICK - DOOR 20 mm WITHOUT ADAPTER

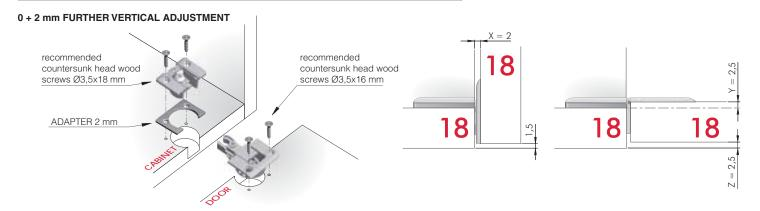
0 + 2 mm FURTHER VERTICAL ADJUSTMENT



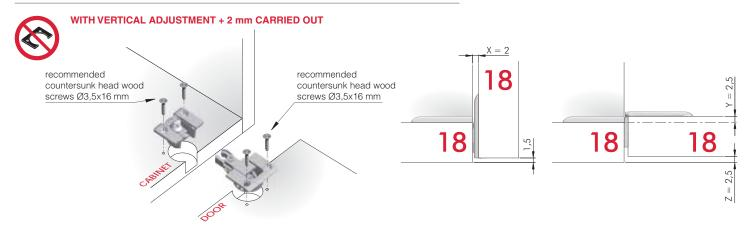




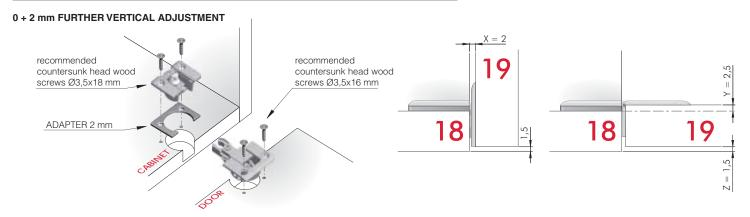
CABINET 18 mm WITH ADAPTER 2 mm THICK - DOOR 18 mm WITHOUT ADAPTER



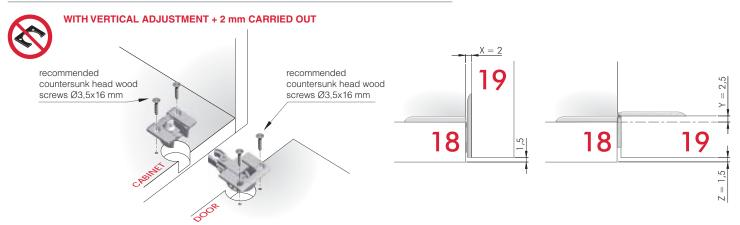
CABINET 18 mm WITHOUT ADAPTER - DOOR 18 mm WITHOUT ADAPTER



CABINET 18 mm WITH ADAPTER 2 mm THICK - DOOR 19 mm WITHOUT ADAPTER



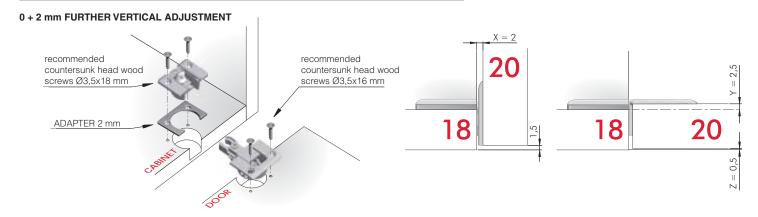
CABINET 18 mm WITHOUT ADAPTER - DOOR 19 mm WITHOUT ADAPTER



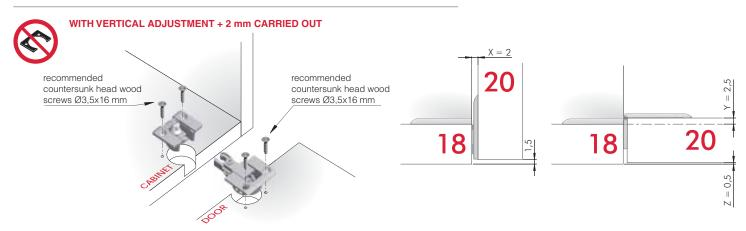




CABINET 18 mm WITH ADAPTER 2 mm THICK - DOOR 20 mm WITHOUT ADAPTER

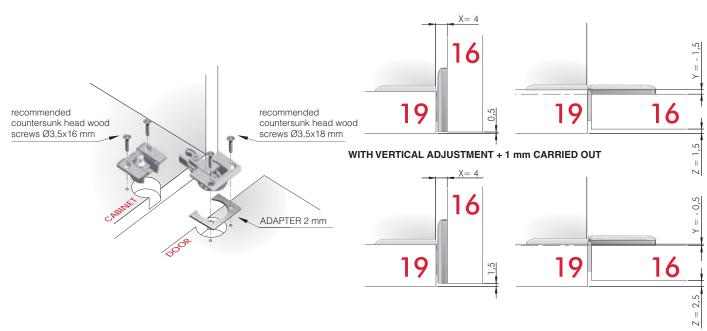


CABINET 18 mm WITHOUT ADAPTER - DOOR 20 mm WITHOUT ADAPTER



CABINET 19 mm WITHOUT ADAPTER - DOOR 16 mm WITH ADAPTER 2 mm THICK

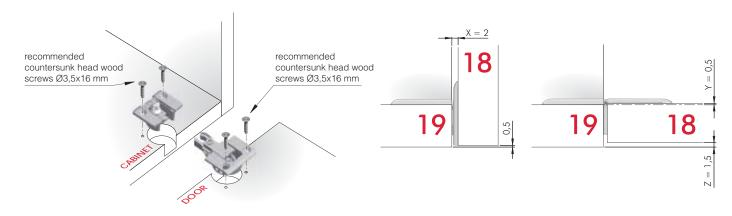
0 + 2 mm FURTHER VERTICAL ADJUSTMENT





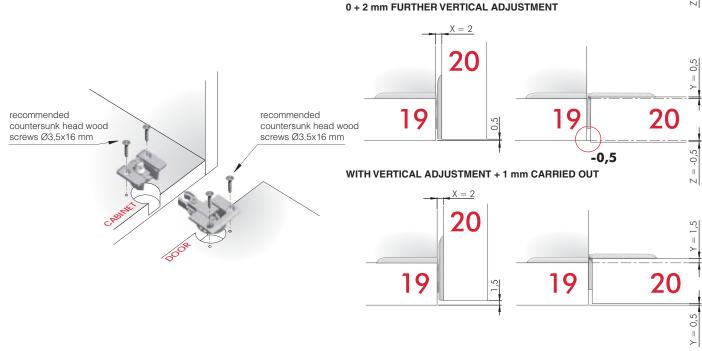


CABINET 19 mm WITHOUT ADAPTER - DOOR 18 mm WITHOUT ADAPTER



CABINET 19 mm WITHOUT ADAPTER - DOOR 19 mm WITHOUT ADAPTER

Tecommended countersunk head wood screws Ø3,5x16 mm WITH VERTICAL ADJUSTMENT + 1 mm CARRIED OUT TO SET THE PROPERTY OF THE P

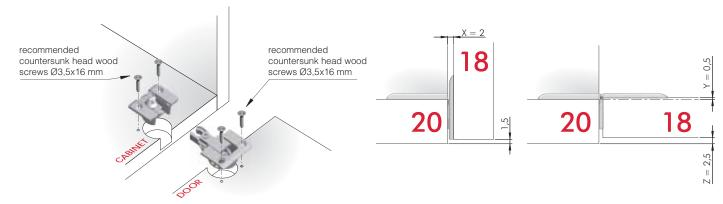






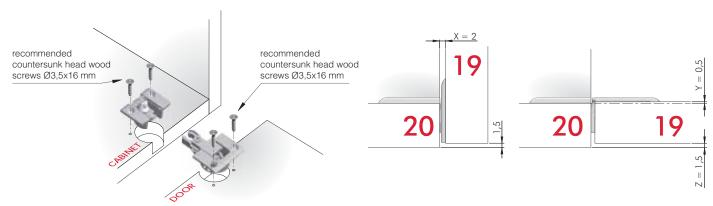
CABINET 20 mm WITHOUT ADAPTER - DOOR 18 mm WITHOUT ADAPTER

0 + 2 mm FURTHER VERTICAL ADJUSTMENT



CABINET 20 mm WITHOUT ADAPTER - DOOR 19 mm WITHOUT ADAPTER

0 + 2 mm FURTHER VERTICAL ADJUSTMENT



CABINET 20 mm WITHOUT ADAPTER - DOOR 20 mm WITHOUT ADAPTER

0 + 2 mm FURTHER VERTICAL ADJUSTMENT

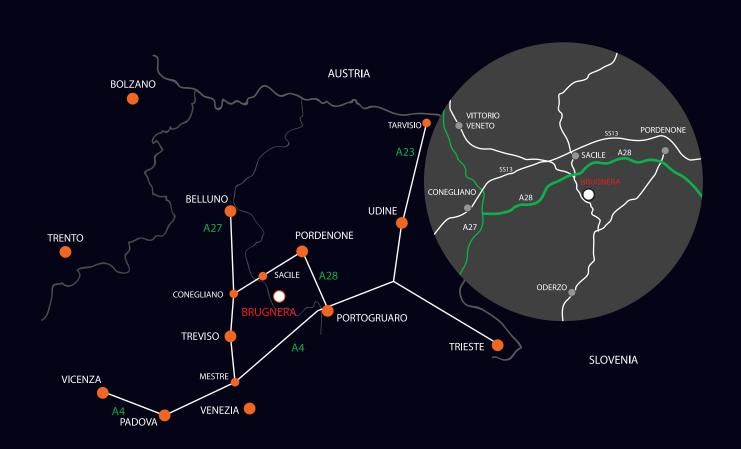














www.italianaferramenta.com